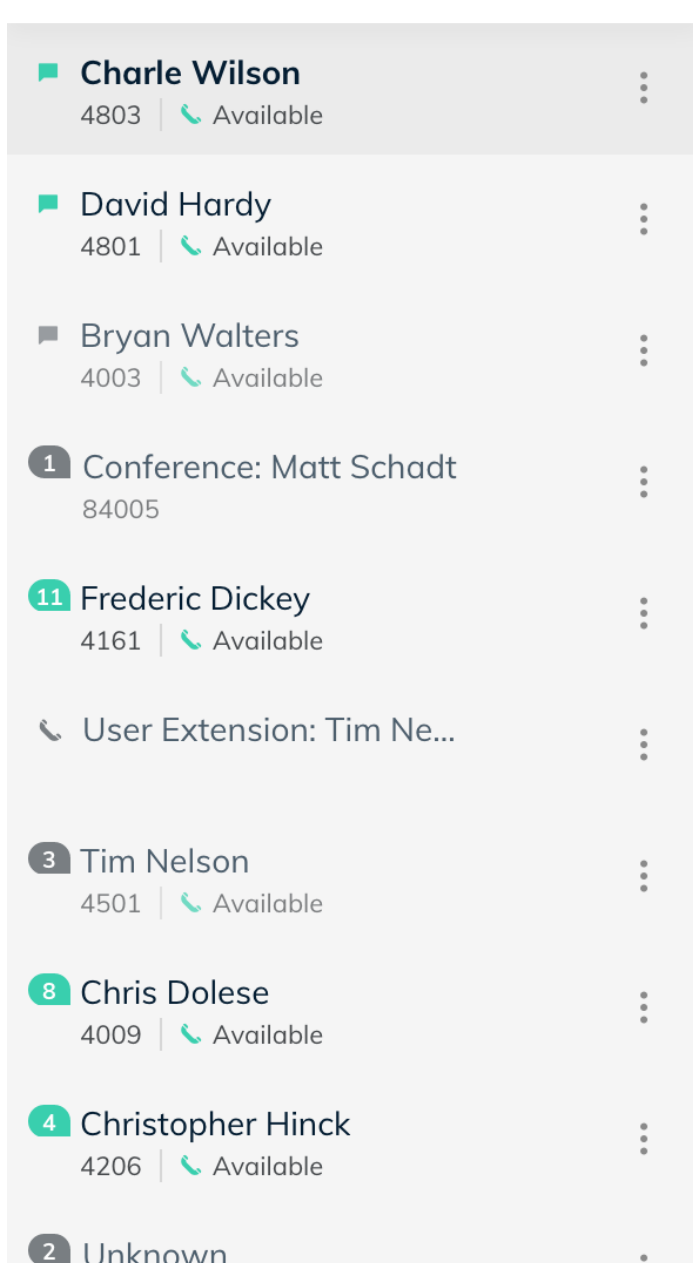


Streams

- Everything in Zulu 3 is done within a stream. You can see all your active streams on the left side of your Zulu Client.



- Clicking on a Stream will bring up the past history of that stream which includes
 - Chats
 - Sent, Received and Missed Calls
 - If call recording for your extension is enabled on the PBX all call recordings that were done with this contact will be shown here.

- Any voicemails left by this contact for you.
- Shared Files
- SMS messages
- Send and Received Faxes

CW

Charle Wilson 11:41 AM
 Testing 123

TL



Tony Lewis 11:48 AM
 giot it



CW

Charle Wilson 11:48 AM
 excellent

TL

Tony Lewis 11:48 AM
 did not have zulu opened
 hows it going



 You called Charle Wilson
 11:48 AM (duration: 02:45)

CW

Charle Wilson 11:49 AM
 Hey

TL


Tony Lewis 12:31 PM
 BTW I always run in Alpha track
<https://wiki.freepbx.org/display/ZU/Zulu+3+Updating+Desktop+Client>

- From within the Stream you can send messages to the contact by typing a new message

CHAT ▾

- At the top of the Stream you have buttons for common things such as
 - Call the Contact
 - Fax the Contact
 - SMS the Contact (Requires SIPStation trunking)
 - Share your Screen with the Contact (Beta Currently as of 8-1-18)

- Send files to your Contact



Revision #1

Created 1 May 2019 08:43:35 by Jim

Updated 26 October 2021 20:12:18 by Jim