

Looking Up Product by Application

Year / Make / Model Lookup

One of the most common ways to look up parts is via a traditional Year/Make/Model application lookup.

Within autoecat, the main landing page starts you off in this process by presenting a listing of available vehicle make year options. You can make selections through the Year/Make/Model process by using your mouse to scroll and click the option, or simply begin typing as the cursor begins in the field above your current selection criteria.

Selecting a year will then present you with the available makes for that year, and selecting a make will present you with a listing of the available models.

Select vehicle model

Year	Make	Model
2017	ACURA	C-MAX
2016	ALFA ROMEO	E-350 SUPER DUTY
2015	ASTON MARTIN	E-450 SUPER DUTY
2014	AUDI	EDGE
2013	BENTLEY	ESCAPE
2012	BMW	EXPEDITION
2011	BUICK	EXPLORER
2010	CADILLAC	F-150
2009	CHEVROLET	F-250 SUPER DUTY
2008	CHRYSLER	F-350 SUPER DUTY
2007	DODGE	F-450 SUPER DUTY
2006	FERRARI	F-550 SUPER DUTY
2005	FIAT	FIESTA
2004	FORD	FLEX
2003	FREIGHTLINER	FOCUS
2002	GENESIS	FUSION
2001	GMC	GT

As you progress through the selection, the boxes will stay visible so that you may go back and make corrections if needed.

As you move through the selection box, your breadcrumb bar will also show you your selection and provide a quick way to go back to modifying your vehicle selection if necessary

Each of the Year/Make/Model are active links that will take you back to the corresponding selection page.

Looking up by VIN

If you have a VIN from the vehicle, you can enter it into our VIN decoder and have autoecat determine the correct Year/Make/Model

FastAppSearch	<input type="text" value="search applications ex: 95 civic pad"/>	<input type="button" value="Search"/>	::	VIN	<input type="text" value="11 or 17 digit VIN"/>	<input type="button" value="Decode"/>	::	<input type="button" value="Grid"/>	<input type="button" value="Close"/>
FastPartSearch	<input type="text" value="search parts, * is wildcard"/>	<input type="button" value="part number"/>	<input type="button" value="description"/>	<input type="button" value="interchange"/>	::	OECross	<input type="text" value="search oem parts"/>	<input type="button" value="Search"/>	
Last Vehicles	Current Vehicle: 2017 > FORD > F-150 > Braking Systems > Pads/Shoes > Select Vehicle Engine								

Filling the VIN code in will take you the product type screen with the proper vehicle information selected

Using the *FastApp* Search


Another option to look up products is via our *FastApp* search. This allows you to simply type in the information you need, and autoecat determines the vehicle and/or product type.



















































































FastAppSearch	<input type="text" value="2007 Ford Fusion Shock"/>	<input type="button" value="Search"/>	::	VIN	<input type="text" value="11 or 17 digit VIN"/>	<input type="button" value="Decode"/>	::	<input type="button" value="Grid"/>	<input type="button" value="Close"/>
FastPartSearch	<input type="text" value="search parts, * is wildcard"/>	<input type="button" value="part number"/>	<input type="button" value="description"/>	<input type="button" value="interchange"/>	::	OECross	<input type="text" value="search oem parts"/>	<input type="button" value="Search"/>	
Last Vehicles	Current Vehicle: 2007 > FORD > FUSION > Steering/Suspension > Shocks/Struts > Select Vehicle Engine								

The above example will take you directly to the engine selection for Shocks/Struts on a 2007 Ford Fusion, with no other clicking or selections required.

Selecting a Product Type

Once you have selected a Year/Make/Model, you will most likely be presented with our 'Multiple Search Screen'. This screen allows you to pick the product types you are looking for.

Select one or more product groups OR Click product headings to drill down OR start typing in to the  search bar to filter products

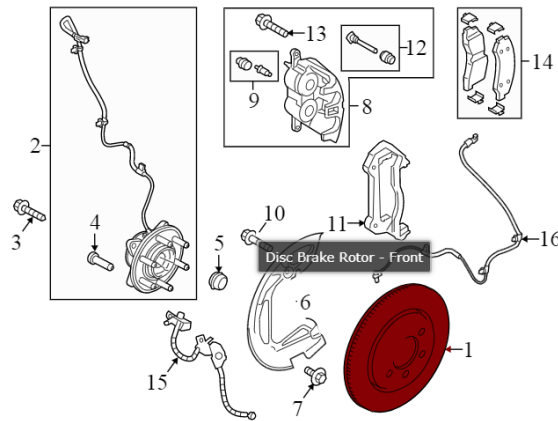
Search Parts		Reset Form		Compressed View?		Yes		No		Ask Engine?		Yes		No		Keyword Search																																																																							
Accessories					Braking Systems					Cooling System					Drive Train/Chassis					Electrical/Lighting																																																																			
<input type="checkbox"/> Access. - Exterior		<input type="checkbox"/> Pads/Shoes		<input type="checkbox"/> Belts/Hoses		<input type="checkbox"/> Bearings/Seals		<input type="checkbox"/> Alternator/Generator		<input type="checkbox"/> Access. - Interior		<input type="checkbox"/> Drums/Rotors		<input type="checkbox"/> Heaters/Cores		<input type="checkbox"/> Clutch/Transmission		<input type="checkbox"/> Batteries/Fuses		<input type="checkbox"/> Body - Exterior		<input type="checkbox"/> Hydraulics		<input type="checkbox"/> HVAC		<input type="checkbox"/> CV's/U-joints		<input type="checkbox"/> Cables/Connectors		<input type="checkbox"/> Body - Interior		<input type="checkbox"/> ABS Components		<input type="checkbox"/> Rads/Caps/Coolers		<input type="checkbox"/> Drive Shaft		<input type="checkbox"/> Lamps/Lighting		<input type="checkbox"/> Tools/Safety/Equip.		<input type="checkbox"/> Cables/Hardware		<input type="checkbox"/> Sensors/Switches		<input type="checkbox"/> Transmission - Auto		<input type="checkbox"/> Modules/Controls		<input type="checkbox"/> Windows/Doors		<input type="checkbox"/> Bearings/Seals/Hubs		<input type="checkbox"/> Thermostats/Gaskets		<input type="checkbox"/> Differential		<input type="checkbox"/> Starter		<input type="checkbox"/> Wipers/Washers		<input type="checkbox"/> Tire/Wheel		<input type="checkbox"/> Water Pump		<input type="checkbox"/> Hardware		<input type="checkbox"/> Sockets/Circuit Brks		<input type="checkbox"/> Hitches/Towing		<input type="checkbox"/> Switch/Sensor/Relay		<input type="checkbox"/> Connectors/Relays		<input type="checkbox"/> Transfer Case		<input type="checkbox"/> Switches/Sensors		<input type="checkbox"/> Dash/Console/Gauges		<input type="checkbox"/> Hardware/Service Kit		<input type="checkbox"/> Service Kits		<input type="checkbox"/> Relays	
Engine Management					Exhaust					Fuel Systems					Steering/Suspension					Tune-up																																																																			
<input type="checkbox"/> Bearings/Seals		<input type="checkbox"/> Engine to Converter		<input type="checkbox"/> Carb/Throttle Body		<input type="checkbox"/> Gearbox		<input type="checkbox"/> Cap/Rotor/Coil		<input type="checkbox"/> Engine Parts Top End		<input type="checkbox"/> Converter to Muffler		<input type="checkbox"/> Filters		<input type="checkbox"/> Steering Parts		<input type="checkbox"/> Distributor Parts		<input type="checkbox"/> Engine Parts - Lower		<input type="checkbox"/> Muffler to Tail Pipe		<input type="checkbox"/> Gaskets/ORings/Seals		<input type="checkbox"/> Suspension Parts		<input type="checkbox"/> Emission Control		<input type="checkbox"/> Timing		<input type="checkbox"/> Hardware/Clamps/Misc		<input type="checkbox"/> Hoses/Tank		<input type="checkbox"/> Power Steering		<input type="checkbox"/> Filters		<input type="checkbox"/> Mounts/Miscellaneous		<input type="checkbox"/> Gaskets		<input type="checkbox"/> Fuel Injection		<input type="checkbox"/> Rack & Pinion		<input type="checkbox"/> Plugs/Wire Sets		<input type="checkbox"/> Gaskets / Fasteners		<input type="checkbox"/> Complete System		<input type="checkbox"/> Pumps/Strainers		<input type="checkbox"/> Shocks/Struts		<input type="checkbox"/> Sensors/Pickup		<input type="checkbox"/> Complete Units/Kits		<input type="checkbox"/> Sensors		<input type="checkbox"/> Alignment		<input type="checkbox"/> Fluids/Lubricants		<input type="checkbox"/> Turbo/Superchargers		<input type="checkbox"/> Fuel Caps																	

There are a number of options within this screen to select product.

- You can begin typing (the cursor is automatically set to the 'Keyword Search' field) and potential matches will be presented to you
 - When using the keyword search, you can check multiple checkboxes to select multiple products, or click on the product description to select just that product type.
- You can select an entire group of products by ticking the box next to the main group descriptions, and then click the 'Search Parts' button
- You can Click the name of a product group to select a specific product type beneath the group.
 - Similar to the product search, you may tick the box next to the description and build a list of multiple products, or you may click the description to select that specific type.
- If your sponsor has subscribed you to our Vector Image Database, you can click on the image icon to the right of each group description and select product via image.
 - This will present an interactive image where you can click on the product image to select that product type

FRONT SUSPENSION / BRAKE COMPONENTS

Application Notes: SubModel: Raptor;



SEARCH CATALOGUE

Part List

- ☒ 1 - Disc Brake Rotor - Front
- ☐ 2 - Wheel Bearing and Hub Assembly - Front
- ☐ 3 - Axle Hub Mounting Bolt - Front
- ☐ 4 - Wheel Lug Stud - Front
- ☐ 5 - Wheel Bearing Dust Cap - Front
- ☐ 6 - Brake Dust Shield - Front Left
- ☐ 6 - Brake Dust Shield - Front Right
- ☒ 7 - Brake Dust Shield Bolt
- ☐ 8 - Disc Brake Caliper - Front Left
- ☐ 8 - Disc Brake Caliper - Front Right
- ☐ 9 - Brake Bleeder Screw - Front
- ☐ 10 - Disc Brake Caliper Anchor Plate Bolt
- ☐ 11 - Disc Brake Caliper Bracket - Front
- ☐ 12 - Disc Brake Caliper Bolt Kit
- ☐ 13 - Disc Brake Caliper Bolt
- ☐ 14 - Disc Brake Pad Set - Front
- ☐ 15 - Brake Hydraulic Hose - Front Left
- ☐ 15 - Brake Hydraulic Hose - Front Right

- All of the bolded descriptions are the most frequently searched groups/product types
- The 'Compressed View' option will suppress all part listings on the next screen and show you expandable product type headings only
- The 'Select Engine' option will force the selection of the Engine. Usually, autoecat will only present this if it makes a difference in the products that show.

Selecting an Engine

Once the base vehicle and product type information is selected, you may be asked to validate the engine size of the vehicle you are looking up.

Type	Litres	CC	CID	System	Delivery	Aspiration	Vin/Desc	Configuration	Sub Models
V6	2.7		164	GAS	FI	Turbocharged	P	5v 6 74	XL, XLT, LARIAT
V6	3.5	3496	213	GAS	FI	Turbocharged	G	5v 6 74	LIMITED, PLATINUM, XL, XLT, KING RANCH, LARIAT, SS
V6	3.5	3496	213	FLEX	FI	Normal	8	5v 6 7	XL, XLT
V8	5.0	4951	302	FLEX	FI	Normal	F	7v 6 3	PLATINUM, XL, XLT, KING RANCH, LARIAT, SSV

You will be presented with possible engine fitments for your vehicle selection and can pick any one of them by hovering over it and clicking

Revision #1

Created 30 July 2021 16:30:27 by Jim

Updated 25 January 2022 05:56:26 by Jim